

# **Oscillation Flowmeter**

for gases



measuring monitoring analysing

DOG-4









- Measuring ranges: 0.12-12...60-6000 m<sup>3</sup>/h air
- p<sub>max</sub>: PN 40; t<sub>max</sub>: 120 °C
- Connection: flange DN25...DN200
- Material: stainless steel
- Accuracy: ±1.5% of reading
- No moving parts
- Long-term stability
- Options: flow computer, analogue and pulse outputs



KOBOLD companies worldwide:

ARGENTINA, AUSTRALIA, AUSTRIA, BELGIUM, BULGARIA, CANADA, CHILE, CHINA, COLOMBIA, CZECHIA, EGYPT, FRANCE, GERMANY, GREAT BRITAIN, HUNGARY, INDIA, INDONESIA, ITALY, MALAYSIA, MEXICO, NETHERLANDS, PERU, POLAND, REPUBLIC OF KOREA, ROMANIA, SINGAPORE, SPAIN, SWITZERLAND, TAIWAN, THAILAND, TUNISIA, TURKEY, USA, VIETNAM

KOBOLD Messring GmbH Nordring 22-24 D-65719 Hofheim/Ts.

♣ Head Office:

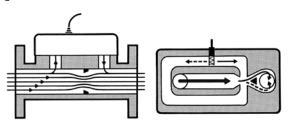
+49(0)6192 299-0 +49(0)6192 23398 info.de@kobold.com www.kobold.com



#### **Description**

The KOBOLD flowmeter DOG-4 is used for flow measurement of gases.

The medium flows through an orifice in a tube. Bypass bores are located at the sides. The dynamic pressure at the orifice causes part of the gas volumetric flow to flow into the bypass. The division ratio remains constant over the whole measuring range.



The bypass channel contains the Oscillator – the Measuring cell itself. When the gas flows through the measuring cell, a gas column oscillates in a U-shaped channel mounted to the left and right. This oscillation frequency is proportional to the flow velocity and thus to the total volume flow. The oscillation frequency is sensed with a platinum sensor. An electrical alternating signal is generated that is displayed in the series connected electronics.

### **Application**

The inner, connected flow channels are generously dimensioned. The constant changes of direction of the flow in the channels have a self-cleaning effect. The devices are therefore extremely dirt resistant and have no consumables. The mounting position can be chosen at will. When condensate forms in the gas, the horizontal mounting position with the sensing element pointing upwards is recommended. The gas flow velocity anywhere in the pipework upstream of the flowmeter should not exceed the sound velocity. Pressure drops above critical and pulsating streams must be avoided. The recommended inlet pipe section is 10xDN and the outlet pipe section 5xDN.

The version available with the bypass ball valves installed between the measuring head and the housing enables easy sensor replacement and/ or measuring head cleaning without flow interruption in main line/ flowmeter. The bypass valves also serve for sensor protection against mechanical damage during start-up.

# **Areas of Application**

- Compressed air
- Natural gas, biogas, fermentation gas
- Propane
- Hydrogen gas
- Nitrogen
- Argon

#### **Technical Details**

Measuring accuracy: ±1.5% of reading

(at  $Q_t \le MV \le 100\%^*$ )

 $\pm 5\%$  of reading (at  $1\% \le MV < Q_t^*$ )
\*The lower limit  $Q_t$  depends on

the density

 $Q_{\rm l}$ = 8% at density 1 kg/m<sup>3</sup>  $Q_{\rm l}$ = 4% at density 2 kg/m<sup>3</sup>  $Q_{\rm l}$ = 2% at density 4 kg/m<sup>3</sup>  $Q_{\rm l}$ = 1% at density ≥ 8 kg/m<sup>3</sup>

Repeatability: 0.1% of reading

Media temperature: -20...+120°C (non ATEX version)

-20 ... +60 °C (ATEX version)

Ambient temperature: -25 ... +80 °C (non ATEX version)

-25...+60°C (ATEX version)

Operating pressure: see flange pressure rating

Span: 1:100

Sensor: platinum sensor

Protection: IP 65

#### Materials (Transmitter)

Housing: stainless steel 1.4404/316L
Orifice: stainless steel 1.4404/316L
Measuring head: polyphenylene sulfide (PPS)

Sensor: platinum

Gaskets: Klinger SIL® C-4265, NBR

Ball valves: stainless steel

#### Note:

Sponsored by the Federal Ministry of Economics and Technology on the basis of a resolution of the German Bundestag.



#### **Electronic Options**

Electronics DOG-...A/B/C/D/E/F/R (Transducer with/without ATEX/IECEx certification)

Power supply:

 $230 \text{ V}_{AC} \pm 10 \%, 50 \dots 60 \text{ Hz}$ A:

(with ATEX/IECEx)

B:  $230 V_{AC} \pm 10\%, 50...60 Hz$ 

(without ATEX/IECEx)

 $110 V_{AC} \pm 10 \%, 50 ... 60 Hz$ C:

(without ATEX/IECEx)

 $110 V_{AC} \pm 10\%, 50...60 Hz$ D:

(with ATEX/IECEx)

E:  $24 V_{AC} \pm 10 \%, 50 ... 60 Hz$ 

(without ATEX/IECEx)

F:  $24 V_{AC} \pm 10\%, 50...60 Hz$ 

(with ATEX/IECEx)

R:  $24 V_{DC} \pm 20 \%$ 

(without ATEX/IECEx)

platinum sensor (Allowed distance: Input:

max. 50 m to transmitter)

Output: opto coupler, frequency linear to

flow (see graph below)

V<sub>CE</sub>: 12-24 V (recommended), max. 30 V

I<sub>c</sub>: max. 50 mA P<sub>tot</sub>: 100 mW at 25 °C

derating: 0.91 mW/°C

Ambient temperature: -25...+60°C

Protection: IP20

#### Ex version (A/D/F):

**ATEX** 

Transducer: ⟨ II (1)G [Ex ia Ga] IIC II 1 G Ex ia IIC T4 Ga

Sensor:

**IECEx** 

Transducer: [Ex ia Ga] IIC Sensor: Ex ia IIC T4 Ga

Transducer

Mounting: **DIN Rail** 

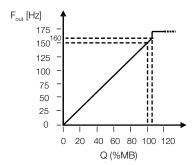
Dimensions:

Width: 45 mm Height: 105.6 mm

Depth: 113.6 mm

Weight: approx. 200 g

#### Frequency/Flow Linearity



#### Electronics DOG-...G/H/I/K/L

(Transducer without/with ATEX/IECEx certification and Flow rate/Unit counter, with current/pulse output)

Display: alphanumeric LCD,

UV-resistant with displayed

functions: Flow rate

(7 digits, 17 mm high)

Total

(7 digits, 17 mm high)

resettable

Accumulated total

(11 digits, 8 mm high)

not resettable

Units: Flow: m<sup>3</sup>, cf, scf, Nm<sup>3</sup>

time units: /sec, /min, /hr, /day

Total: m3

Accumulated total: m3

Decimal places: Flow: 0, 1, 2 or 3

Total: 0, 1, 2 or 3

Accumulated total: according to

selection for total

Backlighting: yes

Signal input: Flow: DOG-4 sensor

Power supply:

G:  $230 V_{AC} \pm 10 \%, 50 ... 60 Hz$ 

(without ATEX/IECEx)

H:  $230 V_{AC} \pm 10 \%, 50 ... 60 Hz$ 

(with ATEX/IECEx)

 $110 V_{AC} \pm 10 \%, 50 ... 60 Hz$ 1:

(without ATEX/IECEx)

K:  $110 V_{AC} \pm 10 \%, 50 ... 60 Hz$ 

(with ATEX/IECEx)

L:  $24 V_{DC} \pm 20 \%$ 

(without ATEX/IECEx)

Electrical connection: 4 x M16x1.5 cable gland

Housing material: ABS with PC cover

Weight:

approx. 1800 g

Analogue output:

4...20 mA (active),

10-Bit resolution, 3-wire

Pulse output: PNP, 24 V<sub>DC</sub> active max. 50 mA, scaled according to linearised

accumulated total (e. g. pulse

every 12 litres)

pulse duration: user defined

0.008s...2s

max. frequency 64 Hz

Protection: IP 65

Mounting: wall mounting

Data protection: EEPROM backup, backup of

running totals every minute, data

retention at least 10 years



**Elektronic Options** (continuation)

Communication: Modbus RTU RS485 2-wire

(optional, other Modbus versions

on request)

Ex version (K):

**ATEX** 

**IECEx** 

Transducer: [Ex ia Ga] IIC Sensor: Ex ia IIC T4 Ga

Electronics DOG-...M/N/O/P

(Transducer without/with ATEX/IECEx certification and Flow computer)

riow computer)

Display: alphanumeric LCD, UV-resistant

with displayed functions: Compensated flow rate (7 digits, 17 mm high) Compensated total (7 digits, 17 mm high)

resettable

Accumulated total (11 digits, 8 mm high) not resettable

Actual line temperature (6 digits)
Actual line pressure (6 digits)

Units: Flow: m³, cf, scf, Nm³

time units: /sec, /min, /hr, /day

Total: m3

Accumulated total: m³ Temperature: °C, °F or K Pressure: mbar, bar, PSI

Decimal places: Flow: 0, 1, 2 or 3

Total: 0, 1, 2 or 3
Accumulated total:

according to selection for total **Temperature/Pressure**: 1

Backlighting: yes

Signal input: Flow: DOG-4 Sensor

Temperature: PT100, 2- or 3-wire Pressure: 0(4)...20 mA (passive), 14-Bit resolution, 2- or 3-wire

Power supply:

M:  $230 V_{AC} \pm 10 \%, 50 ... 60 Hz$ 

(without ATEX/IECEx)

N:  $230 V_{AC} \pm 10\%, 50...60 Hz$ 

(with ATEX/IECEx)

O:  $110 V_{AC} \pm 10 \%, 50 \dots 60 Hz$ 

(without ATEX/IECEx)

P:  $110 V_{AC} \pm 10 \%, 50 \dots 60 Hz$ 

(with ATEX/IECEx)

Electrical Connection: 5 x M16x1.5 cable gland Housing material: ABS with PC cover Weight: approx. 1800 g

Analogue output: 4 ... 20 mA (active),

10-Bit resolution, 3-wire

Pulse output: PNP, 24 V<sub>DC</sub> active max. 50 mA,

scaled according to linearised accumulated total (e. g. pulse

every 12 litres)

pulse duration: user defined

0.001s...10s

max. frequency 500 Hz

Protection: IP65

Mounting: wall mounting

Data protection: EEPROM backup, backup of

running totals every minute, data

retention at least 10 years
Modbus RTU RS485 2-wire

(optional, other Modbus versions

on request)

Ex version (P):

Communication:

ATEX

Transducer: ⟨⟨⟨⟩ || (1)G [Ex ia Ga] || C Sensor: ⟨⟨⟨⟩ || 1 G Ex ia || C T4 Ga

**IECEx** 

Transducer: [Ex ia Ga] IIC Sensor: Ex ia IIC T4 Ga

# Display



**Note:** Temperature and pressure sensors are not included in scope of delivery.



### Order Details for DOG-4 (Example: DOG-42S0S50 0 A0 0)

Measuring range	Model	Pressure rating	-42S0S50 0 A0 0 Connection flange [size/type]	Ball valve	Electronics	Options
air [m³/h]	Material stainless steel	[PN]	[Size/type]			
0.1212	DOG-42S0S25					
0.220	DOG-4200S25					
0.3535	DOG-4250S25	1040 bar	DN25			
0.770	DOG-42A0S25	1				
0.1212	DOG-42S0A25					
0.220	DOG-4200A25	01 150				
0.3535	DOG-4250A25	Class 150				
0.770	DOG-42A0A25		ANSI 1"			
0.1212	DOG-42S0B25		ANSII			
0.220	DOG-4000B25	Class 300				
0.3535	DOG-4250B25	01000				
0.770	DOG-42A0B25				<b>B0</b> = frequency output, 230 $V_{AC}$	
0.1212	DOG-42S0S40				A0 = as 'B0', with ATEX/IECEx	<ul><li>0 = without</li><li>Y = special option (specify in clear text)</li></ul>
0.220	DOG-4200S40	1040 bar	DN 40		C0 = frequency output, 110 V <sub>AC</sub> D0 = as 'C0', with ATEX/IECEX E0 = frequency output, 24 V <sub>AC</sub>	
0.990	DOG-42A5S40		DIV40			
2200	DOG-42C0S40				F0 = as 'E0', with ATEX/IECEx	
0.1212	DOG-42S0A40		– ANSI 1½"		<ul> <li>R0 = frequency output, 24 V<sub>DC</sub></li> <li>G0 = unit counter, pulse output, analogue output, 230 V<sub>AC</sub></li> <li>H0 = as 'G0', with ATEX/IECEX</li> <li>I0 = unit counter, pulse output, analogue output, 110 V<sub>AC</sub></li> <li>K0 = as 'I0', with ATEX/IECEX</li> <li>L0 = unit counter, pulse output, analogue output, 24 V<sub>DC</sub></li> <li>M0 = flow computer, pulse output,</li> </ul>	
0.220	DOG-4200A40	Class 150		0 = without ball valve 1 = with ball valve		
0.990	DOG-42A5A40					
2200	DOG-42C0A40					
0.1212	DOG-42S0B40	_				
0.220	DOG-4200B40	Class 300				
0.990	DOG-42A5B40					
2200	DOG-42C0B40				analogue output, 230 V <sub>AC</sub> <b>N0</b> = as 'M0', with ATEX/IECEx	
0.1212	DOG-42S0S50	_			O0 = flow computer, pulse output,	
0.220	DOG-4200S50	1040 bar	DN 50		analogue output, 110 V <sub>AC</sub> P0 = as 'O0', with ATEX/IECEX  Y0 = special (specify in clear text)	
1.1110	DOG-42B0S50	-				
2.5250	DOG-420050					
0.1212	DOG-4280A50	-				
1.1110	DOG-42B0A50	Class 150				
2.5250	DOG-42C5A50					
0.1212	DOG-42S0B50		ANSI 2"			
0.220	DOG-4200B50	Class 300				
1.1110	DOG-42B0B50		Class 300			
2.5250	DOG-42C5B50					
1.4140	DOG-42B5F80					
4.5450	DOG-42D5F80	16 bar	DN 80			
8.0800	DOG-42F0F80		טואסט			



### Order Details for DOG-4 (Example: DOG-42S0S50 0 A0 0) (continued)

Measuring range air	Model Material	Pressure rating [PN]	Connection flange [size/type]	Ball valve	Electronics	Options
[m³/h]	stainless steel		[0.20.4)[0]			
1.4140	DOG-42B5S80					
4.5450	DOG-42D5S80	40 bar	DN80			
8.0800	DOG-42F0S80					
1.4140	DOG-42B5A80					
4.5450	DOG-42D5A80	Class 150				
8.0800	DOG-42F0A80		ANSI 3"			
1.4140	DOG-42B5B80		7 11 401 0			
4.5450	DOG-42D5B80	Class 300				
8.0800	DOG-42F0B80					
2.7270	DOG-42D0F1H				B0 = frequency output, 230 V <sub>AC</sub>	<ul><li>0 = without</li><li>Y = special option (specify in clear text)</li></ul>
6.5 650	DOG-42E5F1H	16 bar			<ul> <li>A0 = as 'B0', with ATEX/IECEX</li> <li>C0 = frequency output, 110 V<sub>AC</sub></li> <li>D0 = as 'C0', with ATEX/IECEX</li> <li>E0 = frequency output, 24 V<sub>AC</sub></li> <li>F0 = as 'E0', with ATEX/IECEX</li> <li>R0 = frequency output, 24 V<sub>DC</sub></li> <li>G0 = unit counter, pulse output, analogue output, 230 V<sub>AC</sub></li> <li>H0 = as 'G0', with ATEX/IECEX</li> <li>I0 = unit counter, pulse output, analogue output, 110 V<sub>AC</sub></li> <li>K0 = as 'I0', with ATEX/IECEX</li> <li>L0 = unit counter, pulse output, analogue output, 24 V<sub>DC</sub></li> <li>M0 = flow computer, pulse output, 230 V<sub>AC</sub></li> <li>N0 = as 'M0', with ATEX/IECEX</li> <li>O0 = flow computer, pulse</li> <li>O0 = flow computer, pulse</li> </ul>	
101000	DOG-42F5F1H		DN 100			
2.7270	DOG-42D0S1H	40 bar	DIN 100			
6.5 650	DOG-42E5S1H					
101000	DOG-42F5S1H					
2.7270	DOG-42D0A1H			O with a state all was to a		
6.5 650	DOG-42E5A1H	Class 150	- ANSI 4"	0 = wihout ball valve 1 = with ball valve		
101000	DOG-42F5A1H					
2.7270	DOG-42D0B1H					
6.5 650	DOG-42E5B1H	Class 300				
101000	DOG-42F5B1H					
6.0600	DOG-42E0F1F				output, analogue output, 110 V <sub>AC</sub>	
121200	DOG-42G0F1F	16 bar			P0 = as 'O0', with ATEX/IECEX Y0 = special (specify in clear text)	
303000	DOG-42H0F1F		DN 150			
6.0600	DOG-42E0S1F					
121200	DOG-42G0S1F	40 bar				
303000	DOG-42H0S1F					
6.0600	DOG-42E0A1F					
121200	DOG-42G0A1F	Class 150	- ANSI 6"			
303000	DOG-42H0A1F					
6.0600	DOG-42E0B1F					
121200	DOG-42G0B1F	Class 300				
303000	DOG-42H0B1F					



# Order Details for DOG-4 (Example: DOG-42F0F80 0 A0 0) (continued)

Measuring range air [m³/h]	Model Material stainless steel	Pressure rating [PN]	Connection flange [size/type]	Ball valve	Electronics	Options
121200	DOG-42G0E2H					
252500	DOG-42G5E2H	10 bar				
606000 <sup>1)</sup>	DOG-42H5E2H				B0 = frequency output, 230 V <sub>AC</sub> A0 = as 'B0', with ATEX/IECEX	
121200	DOG-42G0F2H				$\mathbf{C0} = \text{frequency output, } 110  \text{V}_{AC}$	
252500	DOG-42G5F2H	16 bar	DN 200	0 = without ball valve 1 = with ball valve	<b>D0</b> = as 'C0', with ATEX/IECEx	
202000	BOG 42001 211				<b>E0</b> = frequency output, 24 V <sub>AC</sub> <b>F0</b> = as 'E0', with ATEX/IECEx	
60 6000 <sup>1)</sup>	DOG-42H5F2H				<b>R0</b> = frequency output, 24 V <sub>DC</sub>	
121200	DOG-42G0S2H	40 bar			G0 = unit counter, pulse output, analogue output, 230 V <sub>AC</sub>	
252500	DOG-42G5S2H				H0 = as 'G0', with ATEX/IECEx	0 = without
606000 <sup>1)</sup>	DOG-42H5S2H				IO = unit counter, pulse output, analogue output, 110 V <sub>AC</sub>	Y = special option (specify in clear text)
40. 4000	500 10001011				K0 = as 'I0', with ATEX/IECEx	text)
121200	DOG-42G0A2H				L0 = unit counter, pulse output, analogue output, 24 V <sub>DC</sub>	
252500	DOG-42G5A2H	Class 150			M0 = flow computer, pulse output, analogue output, 230 V <sub>AC</sub>	
60 6000 <sup>1)</sup>	DOG-42H5A2H				N0 = as 'M0', with ATEX/IECEx	
121200	DOG-42G0B2H		ANSI 8"		O0 = flow computer, pulse output, analogue output, 110 V <sub>AC</sub>	
252500	DOG-42G5B2H	Class 300			P0 = as 'O0', with ATEX/IECEX Y0 = special (specify in clear text)	
					- special (specify in clear text)	
606000 1)	DOG-42H5B2H					
Special	DOG-42YYYYY	Special	Special			

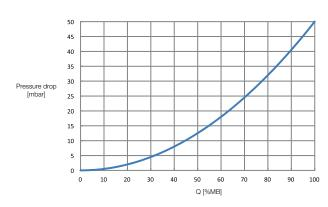
 $<sup>^{1)}</sup>$  Calibrated up to 4000 m $^{\!3}\!/\!h.$  Higher flow rate calibration on request.

# **Order Details Accessories for DOG-4**

DOG-4SEN01	DOG spare sensor with transport sleeve
DOG-4KAL01	DOG calibration software with connecting adapter



#### Pressure Loss/Flow



The diagram applies for gases with a density of air at NPT (0°C and 1013.25 mbar). The pressure loss is always proportional to the density of the gas. For example, the pressure loss doubles at 100% higher operating pressure.

#### Calculating the Actual Density

The actual density can be calculated with the following formula:

$$D = \frac{D_0 *P *T_0}{T}$$

 $D_0$  = density at 1 bar abs. and 0 °C (= 273 K)

T = temperature in K

 $(= ^{\circ}C + 273 \text{ for example } 20 ^{\circ}C = 273 + 20 = 293 \text{ K})$ 

 $T_0 = 273 \, \text{K}$ 

P = operating pressure in bar (absolute pressure)

#### Calculating the Norm Flow

$$Q_N = Q \cdot \frac{P \cdot 273}{1.013 \cdot T}$$

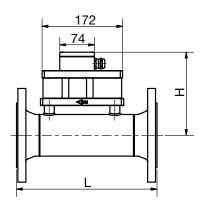
 $Q_N$  = norm flow at 1.013 bar abs. and 0 °C

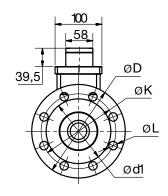
Q = operating flow

P = operating pressure in bar (absolute pressure)

T = operating temperature in K

### Dimensions and Weights DOG-4 (without ball valve)

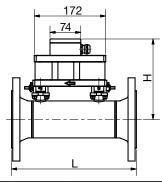


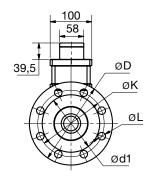


	Dimensional details without ball valve											
DN [mm]	L (Length) [mm]	H (Height) [mm]	ØD (outer Ø) [mm]	ØK (pitch circle) [mm]	ØL (hole Ø) [mm]	Ød1 (sealing surface) [mm]	No. of screws	Screw size	Weight [kg]			
25	300	150	115	85	14	68	4	M12	8.1			
40	300	158	150	110	18	88	4	M16	10			
50	300	164	165	125	18	102	4	M16	11.6			
80	300	178	200	160	18	138	8	M16	14.4			
100	320	191	220	180	18	58	8	M16	16.6			
150	320	218	285	240	22	212	8	M20	24.8			
200	320	243	340	295	22	268	8	M20	35.8			



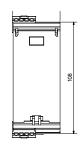
### **Dimensions and Weights DOG-4 (with ball valve)**

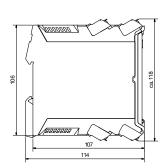




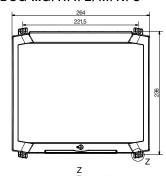
	Dimensional details with ball valve											
DN [mm]	L (Length) [mm]	H (Height) [mm]	ØD (outer Ø) [mm]	ØK (pitch circle) [mm]	ØL (hole Ø) [mm]	Ød1 (sealing surface) [mm]	No. of screws	Screw size	Weight [kg]			
25	300	166	115	85	14	68	4	M12	8.5			
40	300	174	150	110	18	88	4	M16	10.4			
50	300	180	165	125	18	102	4	M16	12			
80	300	194	200	160	18	138	8	M16	14.8			
100	320	207	220	180	18	58	8	M16	16.9			
150	320	234	285	240	22	212	8	M20	25.3			
200	320	259	340	295	22	268	8	M20	36.3			

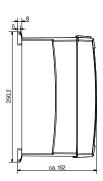
### Dimensions Electronics DOG-...A/B/C/E/R





# Dimensions Electronics DOG-...G/H/I/L/M/N/O





### **Accessories (optional)**

- Replacement sensor
- Sealing for oscillator
- Recalibration tool for transmitter