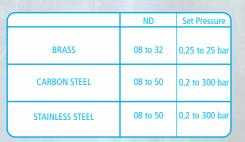






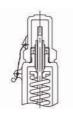
Type 500



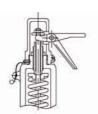




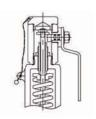
TIGHT PLUG WITHOUT LEVER



UNTIGHT PLUG WITH LEVER



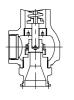
TIGHT PLUG WITH LEVER



Connection

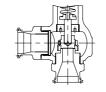
CLAMP CONNECTION





SCREWED / THREADED

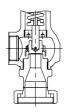




FLANGES / FLANGES



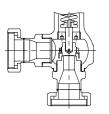
SMS CONNECTION



INLET AND OUTLET THREADED CONNECTION




INLET AND OUTLET SMS CONNECTION



FLANGES / THREADED





Order informations

MODEL	PLUG	CONNECTIONS	MATERIAL	ISO PN	OPTIONS	PN 10/25/40 100/*250	CL 150/300 +NPT
5	1 TIGHT WITHOUT LEVER 5 UNTIGHT WITH LEVER 7 TIGHT WITH LEVER	0 SCREWED/THREADED BSP/NPT 1 FLANGE/FLANGE 2 FLANGE/THREADED BSP	A - CARBON STEEL	R - PN 40 1 - CLASS 150 3 - CLASS 300 RMP - PN 100	DISC T: PTFE JT: O'RING PFM JKA: O'RING KALREZ JEP: O'RING EPDM JN: O'RING NITRILE PH: ALLOY C276 PH22: HASTELLOY C22 TI: TITANE TA6W PE: SEAT PTFE + DISC PTFE/FFKM BT: LOW TEMPERATURE (GASKETS KEL'F) HT: HIGHT TEMPERATURE (GASKETS GRAPHITE) ST: NOZZLE AND DISC STELLITED	DN 08 (1/4")	01 (1/4")
	1 TIGHT WITHOUT LEVER	0 SCREWED/THREADED BSP/NPT	A - CARBON STEEL	RHP - PN 250		*DN 10 (3/8")	02 (3/8")
	1 TIGHT WITHOUT LEVER 5 UNTIGHT WITH LEVER 7 TIGHT WITH LEVER	0 SCREWED/THREADED BSP/NPT 1 FLANGE/FLANGE 2 FLANGE/THREADED BSP/NPT 3 SCREWED/FLANGE	I- STAINLESS T	R - PN 40 1 - CLASS 150 3 - CLASS 300 RMP - PN 100		*DN 15 (1/2") *DN 20 (3/4") *DN 25 (1")	03 (1/2") 04 (3/4") 10 (1")
	2 TIGHT WITHOUT LEVER 6 UNTIGHT WITH LEVER 8 TIGHT WITH LEVER	0 CLAMP/THREADED BSP/NPT 1 CLAMP/CLAMP 2 S.M.S./THREADED BSP/NPT 3 S.M.S./S.M.S.		R - PN 16		DN 32 (1.1/4") DN 40 (1.1/2")	11 (1.1/4")
	1 TIGHT WITHOUT LEVER	0 SCREWED/THREADED BSP/NPT	I- STAINLESS STEEL	RHP - PN 250		DN 50 (2")	20 (2")